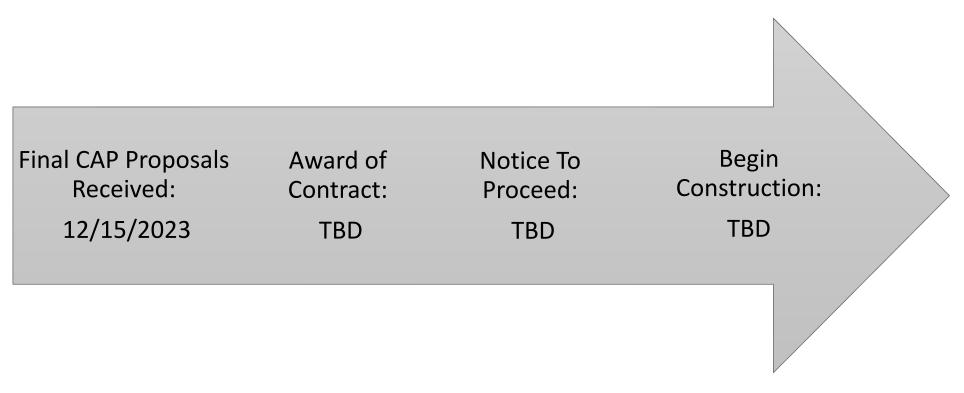


# I-70 Floyd Hill West Section Project Dashboard

This document provides monthly progress and financial updates on current CDOT projects.

#### **Key Dates**

The following image shows the progression of the key project dates.



1

Final CAP Proposals Received: 12/15/2023

Award of Contract: TBD

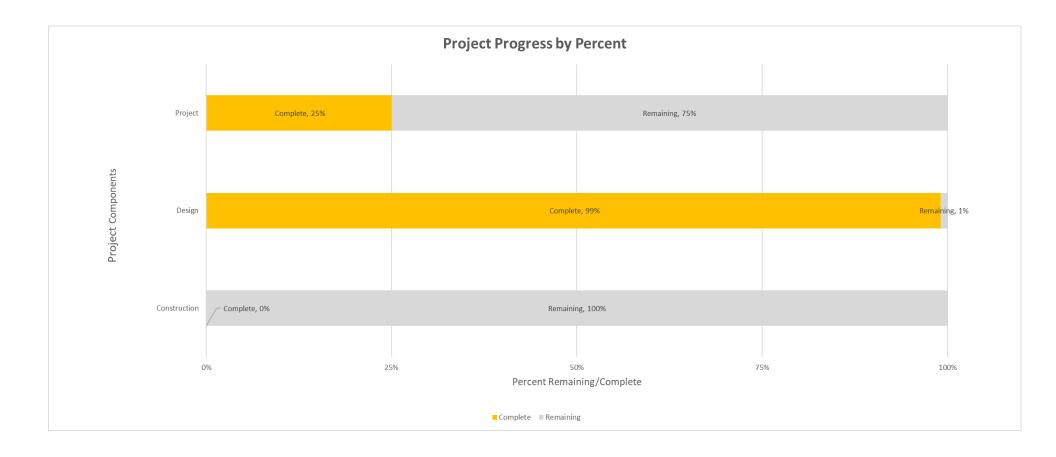
Notice To Proceed: TBD

Begin Construction: TBD



### **Project Progress by Percent**

The following Bar chart shows the percent complete and remaining for the overall project, design, and construction.



Overall Project: 25% Complete, 75% Remaining

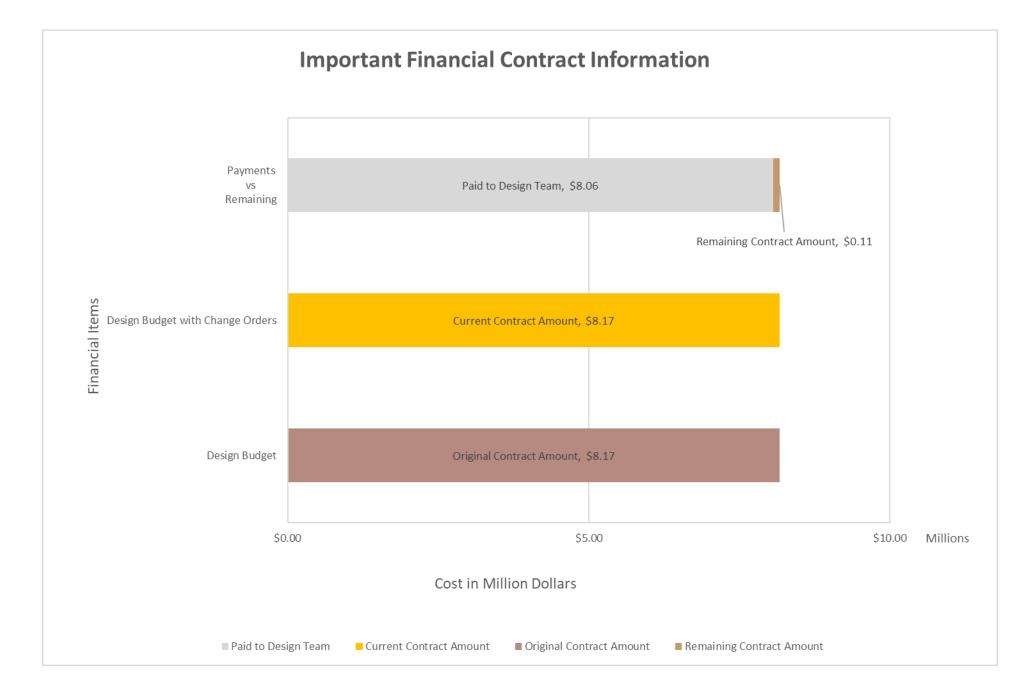
Design: 99% Complete, 1% Remaining

Construction: 0% Complete, 100% Remaining



# **Important Financial Contract Information**

The following Bar chart shows the projects payments vs remaining amount, total current contract value and change orders to date, and contract's bid amount.



Initial Design Contract Value: \$8.17 Million

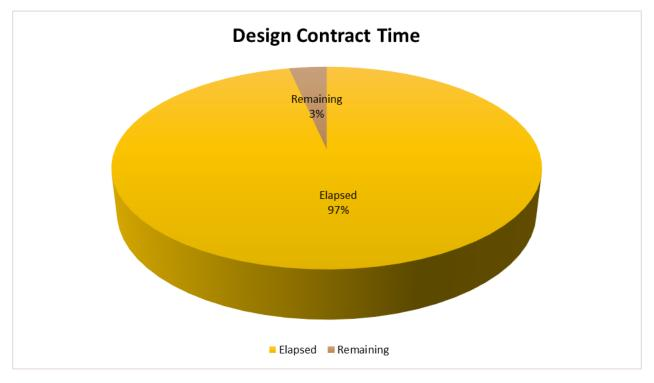
Design Payments to date: \$8.06 Million, Design Payments remaining: \$0.11 Million

Current Contract Value: \$8.17 Million, Total Change Orders to Date: \$0



### **Contract Time**

The following pie chart shows total contract time, contract elapsed time, and contract remaining time.



Total Design Contract time: 445 days

Elapsed Contact time: 430 days, 97%

Contract Time Remaining: 15 days ,3%